

# Coloring & Activity Pack #4




# COLORING TIME

#### Pharaoh's Palace

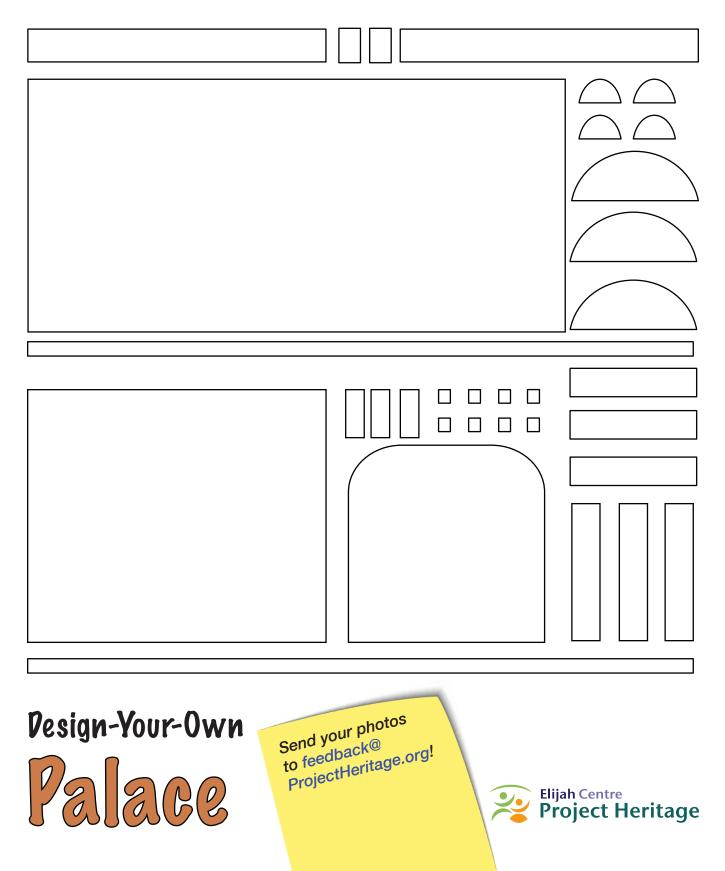
Pharaoh lived in a large, luxurious palace. This was a symbol of power - but God showed the people in Egypt that Pharaoh's power was no match for the Lord's!

Color the picture of the palace below.






If you could design your own palace, what shapes and colors would you need? Draw your palace, or print, color and cut out the shapes below to use to make your design. If you have legos or wooden blocks, you can use those too!





Find the right path to send Pharaoh back to his palace!





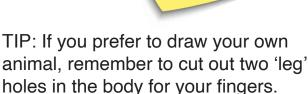
### **Animal Finger Puppets**


- 1. Print the templates onto card stock or other heavy paper.
- 2. Color your animal's head and body.
- 3. Cut out both pieces and secure with glue.
- 4. Secure the head to the body with glue.
- 5. Place your index and middle finger in the leg holes to make your animals walk!






#### Template: Horse/ Donkey/ Zebra








## ZZLE TIME Dot-to-Dot Picture

There is a picture hidden in the dots below. Can you help us connect the dots so we can find out what it is? Start at 1 and work your way to 90!

•50





.1

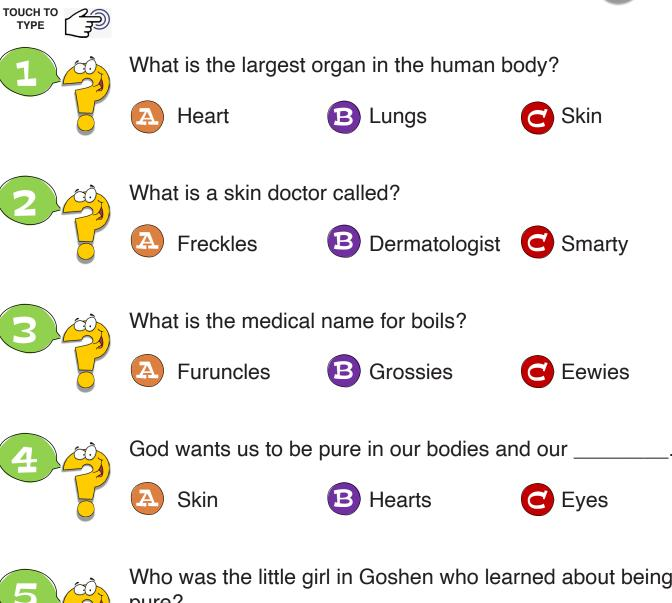
.90





Let's see what you remember about:

#### PURITY & OUR BODIES





Who was the little girl in Goshen who learned about being pure?

Mary

Ruth

**Project Heritage** 

Elijah Centre

Hi. I'm

Quizzy

(A) 2 (B) 4 (A) 2 (B) 2 (C) 1: SAEWSNA

Sarah